CTHFW2014F

Series From 2.2µH to 33µH



CHARACTERISTICS

Description: SMD Shielded High Current Power Inductors **Features:**

- Magnetic shielded structure, excellent resistance to electromagnetic interference.
- Sturdy contruction.
- Low magnetic loss, low ESR, small parasitic capacitance.
- Closed magnetic circuit, super low buzzing, high density mount
- The temperature rise of current and rated current less influenced by the environment.

Applications: Storage inductor for high efficiency DC/DC converters, Single and polyphase buck converters, Filter for audio applications, Optimized for high current boost applications, Industrial control PC's, Servers, DC/DC converters, LED lighting, Communication equipment, Navigation, etc.

Operating Temperature: -55°C to +125°C (The part temperature (ambient + temp. rise) of the product should not exceed 125°C in bad working condition. Circuit design, component placement, PWB trace size and thickness, airflow and other cooling provisions all affect the part temperature. Part temperature should be verified in the final application.

Inductance Tolerance: ±20% Testing: Inductance at 100kHz, 0.1V

Packaging: Tape & Reel.

Marking: Parts are marked with inductance code.

Miscellaneous: RoHS Compliant.

Additional Information: Additional electrical & physical

information available upon request.

Samples available. See website for ordering information.

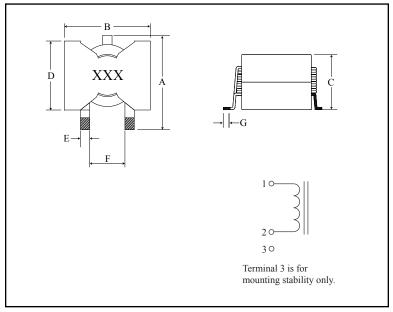
SPECIFICATIONS

*Isat: DC current (A) that will cause L0 to drop approximately 20%
**Idc: DC current (A) that will cause an approximate ΔT40°C

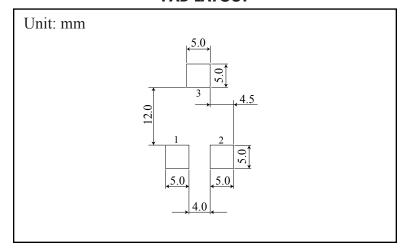
Part Number	Inductance ±20% (µH)	Test Freq. (kHz)	DCR Nom.(Max.) (mΩ)	*Isat Typ. (A)	**Idc Typ. (A)
CTHFW2014F-2R2M	2.20	100	1.80(2.20)	60.00	28.00
CTHFW2014F-2R6M	2.60	100	1.80(2.20)	49.00	28.00
CTHFW2014F-3R3M	3.30	100	2.40(3.20)	48.00	24.00
CTHFW2014F-4R7M	4.70	100	2.40(3.20)	35.00	24.00
CTHFW2014F-5R6M	5.60	100	2.40(3.20)	30.00	24.00
CTHFW2014F-6R8M	6.80	100	6.60(7.30)	34.00	18.00
CTHFW2014F-8B2M	8.20	100	6.60(7.30)	29.00	17.00
CTHFW2014F-100M	10.00	100	6.60(7.30)	23.00	16.00
CTHFW2014F-150M	15.00	100	8.60(9.50)	18.00	16.00
CTHFW2014F-160M	16.00	100	8.60(9.50)	18.00	16.00
CTHFW2014F-220M	22.00	100	8.60(9.50)	13.00	16.00
CTHFW2014F-330M	33.00	100	8.60(10.0)	9.00	16.00

PHYSICAL DIMENSIONS

Size	A	В	C	D	E	F	G
	Max.		Max.				
mm	22.5	20.5±0.4	14.5	14.0±0.3	2.5±0.2	7.0±0.6	3.0±0.5
inches	.886	.807±0.016	.571	.551±.012	.098±.008	.276±.024	.118±.020



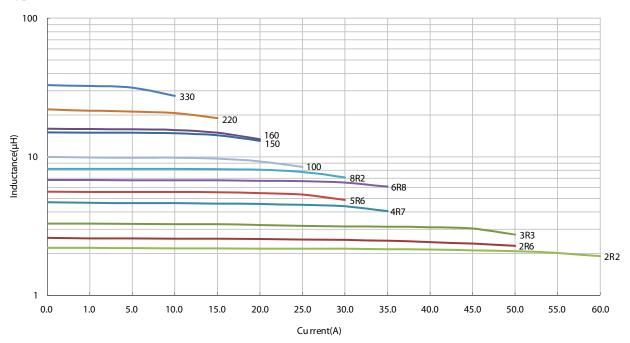
PAD LAYOUT





CTHFW2014F Series

Typical Inductance vs Current Characteristics



Typical Temperature vs Current Characteristics

